

-



### Overview

#### **Plug and Play**

Plug and Play is the easiest and most simple way to upload content to the screen. Simply load images and videos on a USB stick, insert in the display. Wait for your content to copy over and then remove. Your images and videos will now play in a continuous loop.

#### **LED Backlight**

#### **Giant Tablet Styling**

Designed to resemble a giant smartphone or tablet. The sleek and sexy look is achieved with a striking aluminium surround and stunning IPX1 rated edge-to-edge glass.

#### **Integrated Android Media Player**

The integrated Android Media Player allows for super fast updates. If required you can also run third party Digital Signage software via the Android PC board.



#### **Commercial Grade**

Designed for use in commercial applications this screen can run 24/7. No external buttons or controls to avoid tampering.

#### **Lockable Door**

Secure access to the AV ports and USB ports to prevent any unwanted updates.

#### **Attach Devices**

If you want to use the screen as a monitor you can attach devices via HDMI and VGA.

#### **Network Upgrade**

The screen can be upgraded to become a network screen that unlocks a host of new features including remote updates and multiple media zones.

# IPS Panel NIPS

With 450cd/m<sup>2</sup> the IPS panel shines brighter than any domestic television while delivering superior image quality and colour depth at 178° ultra wide viewing angle in both landscape and portrait orientations.



#### Portrait/Landscape Orientation

The screen can be used in either a landscape or portrait orientation depending on your requirement.

#### **Free Wall Mount**

The screen comes with a superslim wall mount that allows the screen to be securely mounted in either landscape or portrait orientation.





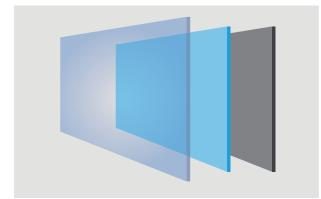
# Plug and Play

These displays have their own built in HD Android media player and require no additional hardware or software. Load your pictures and videos onto a USB stick, open the screen's locker door and insert the USB stick, this copies the files to the screen's internal memory. Once you remove the USB stick your pictures and videos will play in a continuous loop. It couldn't be simpler to get your content onto the screen.



## Free Scheduling Software

You can update your screen by simply copying your images and videos directly onto your USB stick but if you have more complicated requirements you can use the free scheduling software that comes with the screen. This software allows you to display different content at certain times of the day, for example a restaurant could display breakfast menus in the morning, lunch menus in the afternoon and dinner menus in the evening. You can also set image duration and transition effects using this software.



### **IPS Panel**

Accurately displays an image's quality and colour depth at an 178° ultra wide viewing angle. There is no fall-off in colour accuracy and no diversion in contrast ratio at wide angles. From bright sunlight to the most challenging lighting environments these displays are designed to reproduce and maintain the ultimate colour temperature for lifelike images. The panel is also optimised for mounting in either landscape or portrait orientation.




#### 24/7 USAGE

# 24/7 Commercial Use

A commercial grade panel, with a lifespan of 50,000 hours, and high quality components ensure that this display can be n constant use 24/7. Tablet-like styling is achieved thanks to heir tempered glass front and robust steel enclosure, framed n an unpainted aluminium surround, unlike cheap imitations



#### Assured Systems Sureview-WMS55 Get Quote



### **Features**



Free Wall Mount A Wall mount is included with your screen at no extra cost, making sure you have a complete signage solution. Small sized screens come with a secure mounting plate that allows for landscape or vertical mounting. The larger size displays come with a free landscape wall mount but can also be mounted in portrait using a vertical wall mount.

#### Android Media Player



These screens are more easily updatable and faster than ever before. The Android PC board makes it easy to upgrade your screen to be networked. The Android Media Player also allows you to run 3rd party Digital Signage software.

#### **Power Timer**



This allows for reduced power usage by automatically powering off in hours that the displays are not required. You can set daily On/Off times for your displays.

#### Attach External Devices



Although the screens have an integrated Android Media Player, there is also a possibility to attach external devices if required. Simply connect your device to the screen, via VGA or HDMI.



#### **LED Backlight**



The LED backlight used is not only eco-friendly but also ensures the enhanced display has brightness and contrast. This technology increases the lifespan and reduces the power consumption by around 30%. This form of light technology is mercury free; safeguarding this screen's eco friendliness.

#### Network Upgrade For a small charge you can



also upgrade your screen to be networked, allowing you to remotely update your screen via LAN, WiFi or 3G.

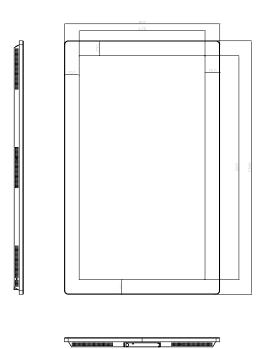


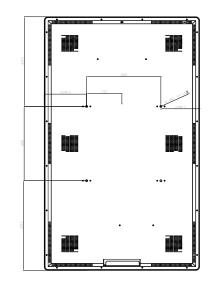


	Display Size		55 Inch
Panel	Resolution		1920x1080
	Display Area (mm)		1211x682
	Aspect Ratio		16:9
	Brightness (cd/m2)		450
	Colour		16.7M
	Viewing Angle		178°
	Contrast Ratio		5000:1
Audio	Speaker Type		5₩, 8Ω (x2)
	Video		HDMI, VGA
AV Inputs	Audio		Audio Socket (3.5mm)
	Power Consumption (W)		85
Power Mechanical	Input Voltage		AC110~240V (50Hz~60Hz)
	Unit Size (WxHxD mm)		1366x837x50.1
	Package Size (WxHxD mm)		1525x1016x214
	VESA Holes (mm)		400x400
	Net Weight (kg)		47
Environmental	Gross Weight (kg)		54
	Operating Temperature		0°C to 50°C
	Storage Temperature		-30°C to 60°C
	Operating Humidity		10% to 80%
Computer	Storage Humidity		5% to 95%
		Media Formats	Video (MPG, AVI, MP4, RM, RMVB, TS), Audio (MP3, WMA), Image (JPG, GIF, BMP, PNG)
	Internal Media Player	Media Resolution	1920x1080/1080x1920
		Internal Memory	6GB
		CPU	Duel-Core Cortex-A9 @1.6GHz
		GPU	Mali-400 MP4 @400MHz
		RAM	1GB DDR3
		ROM	8GB NAND
		USB	USB2.0 HOST (x2)
		LAN	10/100M Ethernet (Network version screen only)
		Wi-Fi	802.11b/g/n (Network version screen only)
		OS	Android 4.2.2
		Graphic Engine	OpenGL ES 1.1/2.0, OpenVG 1.1
	Included		Wall Mount, Scheduling Software, Remote Control, Key, User Manual
Accessories	Optional		Network Upgrade, Touch Screen Upgrade, Special Wall Mount, Floor Stand/Trolley, Ceiling Mount, Table Stand

#### **Technical Drawing:**







Errors and omissions excepted



### **Assured Systems**

Assured Systems is a leading technology company with over 1,500 regular clients in 80 countries, deploying over 85,000 systems to a diverse customer base in 12 years of business. We offer high-quality and innovative rugged computing, display, networking and data collection solutions to the embedded, industrial, and digital-out-of-home market sectors.

### US

sales@assured-systems.com

Sales: +1 347 719 4508 Support: +1 347 719 4508

1309 Coffeen Ave Ste 1200 Sheridan WY 82801 USA

### **EMEA**

sales@assured-systems.com

Sales: +44 (0)1785 879 050 Support: +44 (0)1785 879 050

Unit A5 Douglas Park Stone Business Park Stone ST15 0YJ United Kingdom

VAT Number: 120 9546 28 Business Registration Number: 07699660